

"I was hungry, and you gave me something to eat" [Matthew 25:35]

Need Project Report October 2023 830 parcels provided.

383 top-up-bags collected from our Pop-up sites.



is the estimated value of the food for the month of October.

Our busiest month, in 3 years (except for December).



Is the average monthly cost to run the charity (Rent, Insurance, Fuel, Van, Staff related expenses)

The amount of food parcels delivered is up by 45 this month. Last year (2022) we delivered 547 food parcels. This is an increase of nearly 52% in food parcels delivered monthly based on last year's figure.

This month with your help. We have managed to make a difference to 1,925 adults, 67 pensioners and 1,523 children. This includes our best before food that we give away.



Change in number of parcels 2021- 2024

| Percentage change 2021 - 2024 | | | | | | | | | | | | |
|-------------------------------|--------|---------|---------|---------|---------|--------|---------|-----|------|-----|-----|-----|
| | Apr | May | Jun | Jul | Aug | Sep | Oct | Nov | Dec | Jan | Feb | Mar |
| | | | | | | | | | | | | |
| 2021-22, Month | 326 | 352 | 350 | 363 | 383 | 394 | 341 | 454 | 1026 | 509 | 469 | 612 |
| 2022-23, Month | 484 | 579 | 504 | 403 | 496 | 520 | 547 | 646 | 1258 | 667 | 602 | 760 |
| 2023-24, Month | 610 | 705 | 721 | 784 | 773 | 785 | 830 | 0 | 0 | 0 | 0 | 0 |
| % increase 2021 - 22 | 26.03% | 21.76% | 43.06% | 94.54% | 55.85% | 50.96% | 51.74% | | | | | |
| % increase 2020 - 22 | 87.12% | 100.28% | 106.00% | 115.98% | 101.83% | 99.24% | 143.40% | | | | | |

Registered Charity Number 1157691 THE NEED PROJECT CENTRAL BEDFORDSHIRE Gordon 07496 833 940

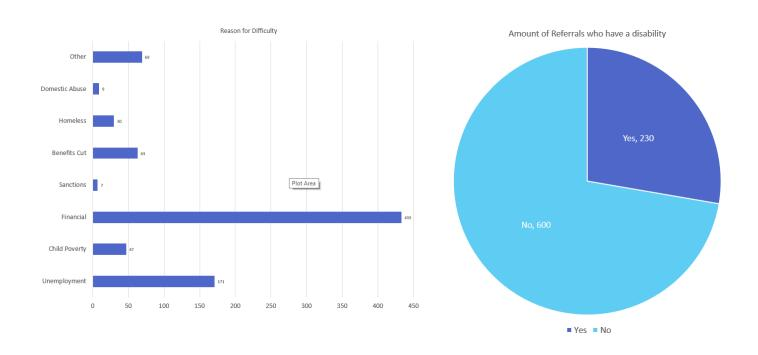
| People | April | May | Jun | Jul | Aug | Sep | Oct |
|----------|-------|------|------|------|------|------|------|
| Adults | 945 | 1112 | 1124 | 1190 | 1193 | 1214 | 1992 |
| Children | 733 | 875 | 911 | 983 | 1065 | 1006 | 1523 |

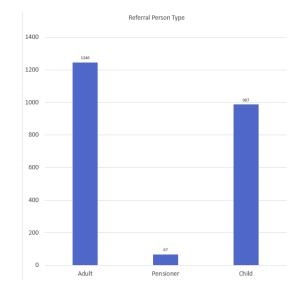
Total value to date at £65 per parcel (Apr - Ser £ 338,520.00Total value this month at £65 per parcel£ 53,950.00

PLEASE NOTE OUR REFERRAL BUSINESS HOURS BELOW. THE REFERRAL SYSTEM WILL NOT BE AVAILABLE OUTSIDE OF THESE HOURS.

| Monday | 7.00am – 6.00pm |
|-----------|------------------|
| Tuesday | 7.00am – 6.00pm |
| Wednesday | 7.00am – 6.00pm |
| Thursday | 7.00am – 6.00pm |
| Friday | 7.00am – 12.00pm |
| Saturday | Closed |
| Sunday | Closed |

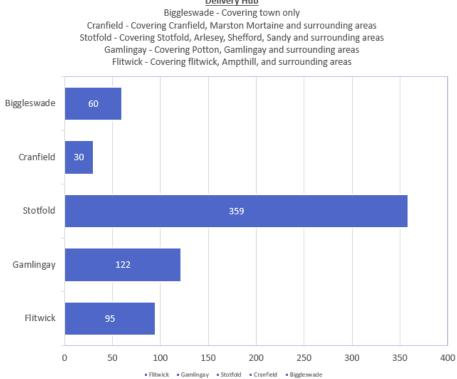
The reasons people are being referred for food parcels & how many have a disability





Distribution of referrals by postcode

| Villages within postcode areas | Number of parcels referred to these postcodes |
|---|---|
| MK17: Salford, Aspley Guise, Hulcote, Woburn Sands, Woburn, Eversholt, Milton Bryan, Tingrith, Potsgrove | 1 |
| MK43: Cranfield, Marston Moretaine, Upper/Lower Shelton, Lidlington, Ridgmont, Husbourne Crawley, Brogborough | 24 |
| MK45: Ampthill, Barton-Le-Clay, Clophill, Flitton, Flitwick, Gravenhurst, Greenfield, Haynes, Houghton Conquest, Maulden, Millbrook, Pulloxhill, Sharpenhoe, Silsoe, Step | 82 |
| MK42: Wixams | 1 |
| CB23: Cambourne | 12 |
| SG19: Beeston, Everton, Gamlingay, Gransden, Hatch, Potton, Sandy, Sutton, Tempsford, Wrestlingworth | 252 |
| PE19: | 3 |
| SG17: Campton, Chicksands, Clifton, Meppershall, Shefford | 51 |
| MK44: Blunham, Moggerhanger | 21 |
| SG4: Kimpton, Meppershall | 1 |
| SG5: Fairfield, Fairfield Park, Hexton, Hiogham Gobion, Holwell, Letchworth, Pirton, Shillington,Stotfold, | 72 |
| SG5: Arlesey, Letchworth | 12 |
| SG7: Baldock, Hinxworth | 6 |
| SG8: Guilden Morden, Royston, Tadlow | 5 |
| SG16: Arlesey, Henlow, Letchworth, Lower Stondon, | 18 |
| SG18: Biggleswade, Edworth, Ickwell, Langford, Lower Caldecote, Northill, Old Warden, Southill, Stanford, Upper Caldecote | 93 |
| LUS: Harlington, Toddington | 7 |



Delivery Hub



None of this could happen without funds, so we are actively seeking funds through grants and donations.

Would you consider donating something on a regular basis?

Visit <u>https://theneedproject.org/donate/</u> for further information.

We would like to say a big 'Thank You' to those who make donations regularly.



Around £750 per month is being spent on fuel alone, collecting food and delivering food parcels in the villages around rural Central Bedfordshire. That is equal to £9000.00 a year!



Our objectives

To tackle food poverty throughout Central Bedfordshire and surrounding areas, by providing food parcels to support individuals and families, via our referral system.

Our values

We are a Christian organisation motivated by Jesus' teaching on poverty and injustice. We are passionate about inclusion and being non-judgemental is central to what we do. We believe that everyone has the right to have food on their plate, dignity, skills, a chance to work and hope for the future.

Please pass this report on to anyone who would be interested in the work of the Need Project. The Need Project Leader Gordon Hamilton Tel: 07496 833 940

e-mail: gordon@theneedproject.org Website: www.theneedproject.org e-mail: admin@theneedproject.org